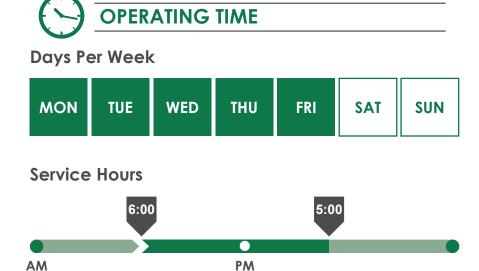
JEFFERSON TRANSIT

R

SERVICE CHARACTERISTICS

Service Area:	Jefferson County
Service Area Size (sqmi):	530
Service Type:	Demand Response
Advance Notice Needed:	18 hours



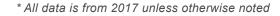


For More Information:



Ó

http://www.jeffersoncountyga.gov/218/Transit

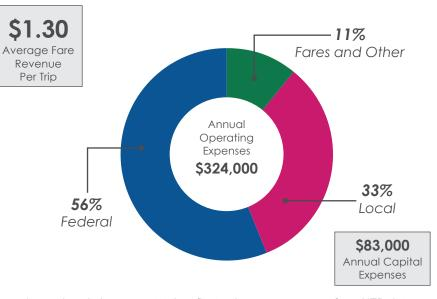




Service Area Population

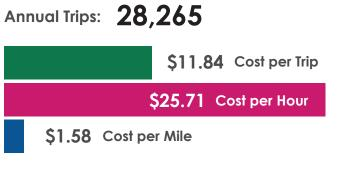
	Service Area	Statewide
Population:	15,954	10,201,653
Population Density (per sqmi):	30.10	171.7
Median Household Income:	\$29,640	\$52,977
Median Age:	38.6	36.4
Minority:	56.7%	40.6%
Low Income:	26.9%	16.9%
Zero Car Households:	15.8%	6.7%
Household Smartphone Access:	54 .1%	72.6%

§ Funding



* Operating and capital expense totals reflect a three-year average from NTD data (2015-2017) and may include funding from FTA, USDOT, and other federal sources.







Georgia Department

of Transportation

Revenue Vehicle Miles:	211,663
Peak Vehicle Count:	7
Trips Per Capita:	1.77
Revenue Hours	13,018
Hours Per Capita:	0.82
Standard Fare:	\$3.00
Fare Type:	Distance Based

* All data is from 2017 unless otherwise noted